Evaluation of Gram-positive Blood Culture Management in Patients Treated and **Discharged from the Emergency Department: A Retrospective Analysis**

Devin M Donnelly, PharmD, Mary L Staicu, PharmD, BCIDP, Joseph Palumbo, PharmD, BCCCP.

Background

- Conventional laboratory blood culture methods typically identify organisms and their antimicrobial susceptibilities in 48 to 72 hours.
- Patients who are treated in and discharged from the emergency department (ED) may have to return for positive blood cultures that resulted after discharge.
- Patients with contaminated blood cultures that are called back to the ED can be unnecessarily exposed to the healthcare setting.
- This study characterizes the frequency in which patients with contaminated blood cultures return to the ED, and quantifies unnecessary exposure to the healthcare setting that occurs with conventional methods.

Methods

- Retrospective review of patients with positive blood cultures following ED discharge between January 1st, 2019 and December 31st, 2019
- Inclusion Criteria: Patients aged 25 years or older with grampositive cocci (GPCs) detected in at least one blood culture bottle after ED discharge
- Exclusion Criteria: Pregnant patients
- Primary outcome: ED readmissions due to blood cultures that were deemed contaminants upon final identification
- Secondary outcomes: Antimicrobial exposure and ED length of stay

Results

- Of the 51 patients included, 37 (71.2%) had GPCs in blood cultures that were considered contaminants per clinical chart review.
- Of the 37 patients with contaminated blood cultures, 30 (81%) were contacted to return to the ED.
- Of the 30 patients contacted, 20 (66.6%) returned to the ED.
- Patients that were brought back to the ED due to contaminated blood cultures stayed for an average of 57.6 hours (median = 48) hours).
- Of the 20 patients brought back to the ED, 13 (65%) were given unnecessary antibiotics.
- The average time of antibiotic exposure was 49.2 hours (SD = 33.6 hours).
- Vancomycin was the most common antibiotic given, either alone (n=8, 40%) or in combination with piperacillin/tazobactam (n=3, 15%).


Discussion

- Providers commonly call patients back to the ED after discharge due to GPC bacteremia, regardless of their clinical presentation.
- Patients are exposed to the hospital setting and administered unnecessary antibiotics throughout the time it takes for blood cultures to identify likely contaminants.

REGIONAL HEALTH

Patients with contaminated blood cultures that are treated and discharged from the emergency department are unnecessarily exposed to the hospital and antibiotics throughout the time it takes for organism identification.

Supplementary Data



Devin.Donnelly@rochesterregional.org ASHP Midyear, December 2021

Table 1: Baseline Demographics

Demographics Age in years, mear Female gender (%) Most Common Ch **Respiratory Distres** Fever/Chills

Altered Mental Sta

Most Common Dis

Asthma/COPD Exa Community-Acquir

Skin and Soft Tissu

Table 2a and 2b: Blood Culture Results

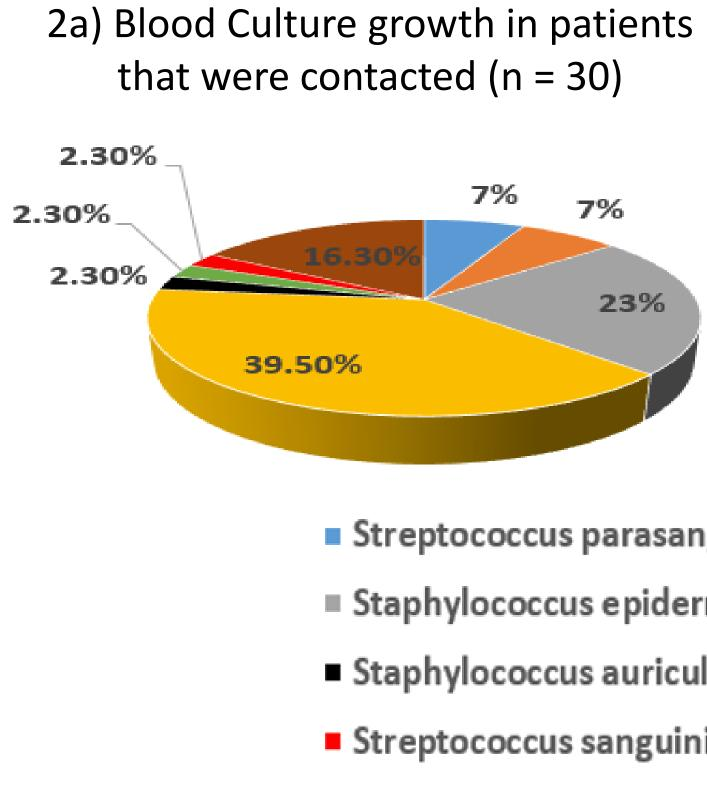
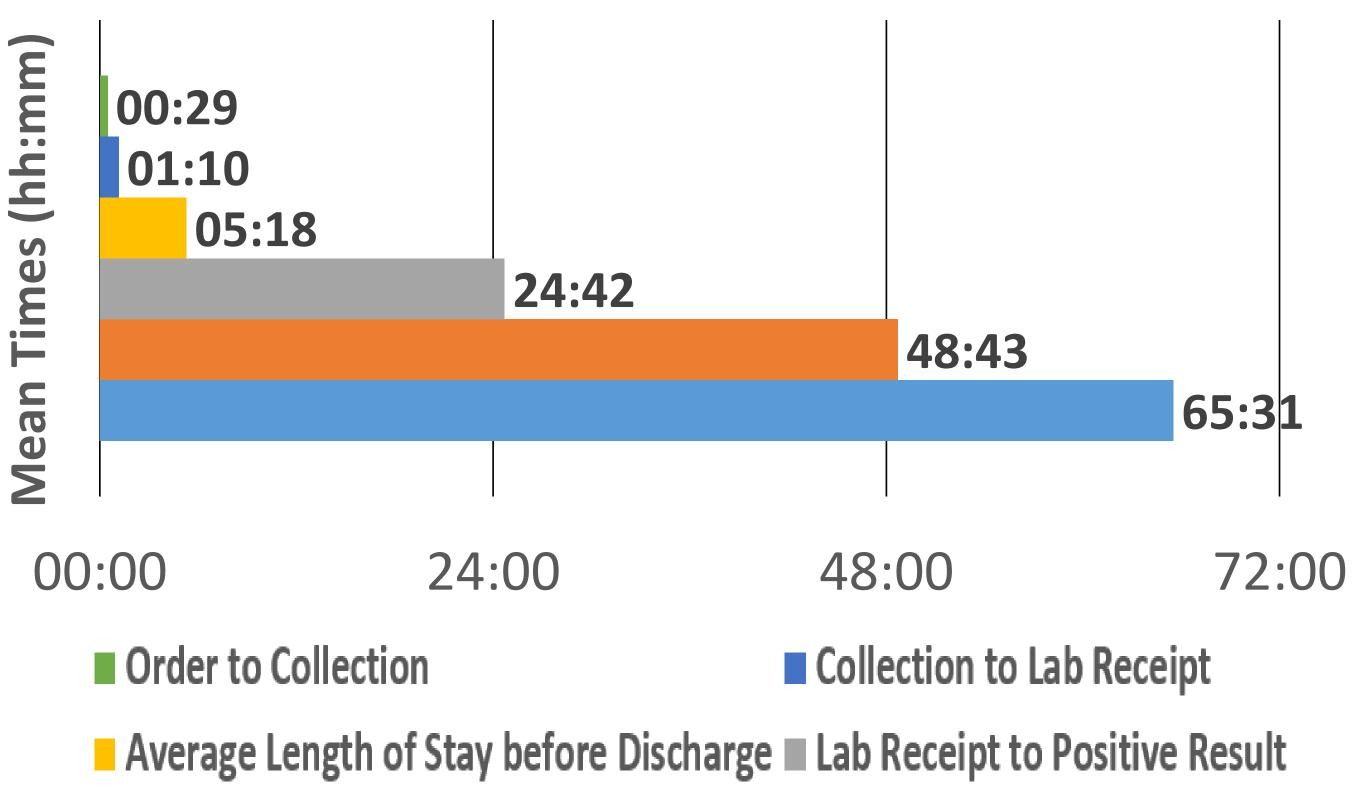


Table 3: Blood Culture Timing compared to Average Length of Stay



- Lab Receipt to Identification

Table 4: Management of Contaminated Blood Cultures

Patients Contacted Department

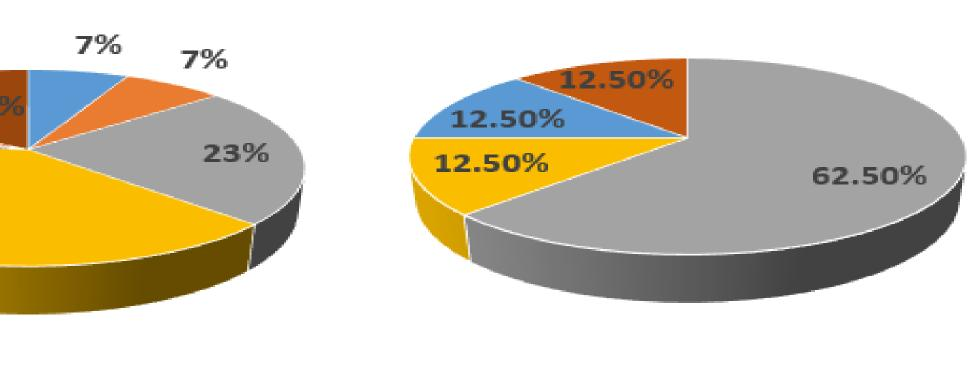
Returned after Disc Length of Stay after

Patients Exposed t

Duration of Antibio

	Value (n = 51)
n (SD)	56 (17)
	28 (55)
nief Complaints	Value n(%)
SS	19 (37)
	5 (10)
atus	4 (8)
scharge Diagnoses	Value n(%)
acerbation	7 (14)
ired Pneumonia	5 (10)
ue Infection	5 (10)

2b) Blood Culture growth in patients that were not contacted (n = 7)



Streptococcus parasanguinis Staphylococcus capitis Staphylococcus epidermidis Staphylococcus hominis Staphylococcus auricularis
Streptococcus mitis

Streptococcus sanguinis

Micrococcus luteus

Lab Receipt to Susceptibilities

d to Return to the Emergency	Value (n=30)
charge (%)	20 (66)
r Return in hours, mean (median)	57.6 (48)
o Antibiotics after Readmission	Value (n=13)
otic Exposure in hours, mean (SD)	49.7 (33.6)